MSH Emergency Department

EM Operations Updates

Date: 8/17/2023

Discharge Process – LIVE in All Adult ED Zones

- The discharge process that has been live in Acute 1 and 2 is now live in all zones of the Adult ED (not in RETU or Peds)
- Please make sure to click "Discharge Anticipated" when you are preparing to discharge a patient
- For a refresher, feel free to go through the guidance available on Epic Docs under Clinical Pathways --> <u>ED Discharge Process</u>
- Providers are still expected to review discharge instructions with patients prior to discharge, but nursing will carry out the final tasks of IV removal, printing paperwork, and guiding the patient to the BA

Radiology Escalation

• Due to recent issues with radiology, we have published a comprehensive escalation pathway for their team on the Epic Track Board

Radiology Escalation 7

- When experiencing delays with radiology:
 - Contact them directly using the numbers listed in the ED Contacts List or speak with Michael Collazo if he is on shift
 - If neither of those are successful, please escalate to the Charge Nurse/ANM and the Radiology Throughput Epic Group
 - If that is not successful, please escalate to the supervisor or lead tech (numbers listed on the Epic track board)

New E-Swab

- Blue culture swabs have been replaced by the e-swab pictured below
- E-swabs should be used for all specimen collection that previously required the blue swab



Clinical Guide

- The <u>Clinical Guide</u> has been posted to Epic Documents (Basics-->Clinical Guide)
- This is a living guide that contains information about our clinical area
- Let us know if you have suggestions for edits or additional sections

Hemorrhage Kits

- Hemorrhage kits are stocked in the RESUS Cabinet pictured below
- These kits contain tourniquets and hemostatic devices that can be used in the event of an MCI or patient with significant hemorrhage
- Consider reviewing our Active Shooter module on PEAK which is part of your Annual Mandatory Education and can be found there or by searching for "MSHS|Armed Intruder/Active Shooter|2023"



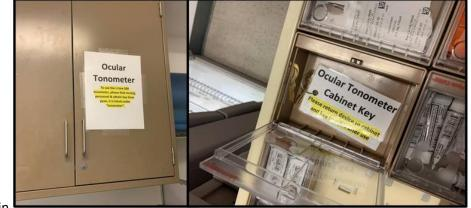
Construction Updates

- The new zone openings are slightly delayed due to pending DOH approvals
- Please anticipate a comprehensive construction update towards the end of next week detailing the plan for the next move
- With the new space we will be implementing a few new workflows that will also be included in the update

Tonometer

- The iCare device that was lost has been replaced and is located in the Zone C locked cabinet
- In order to access it, please ask the nurse in Zone C to unlock the cabinet and expect to leave your ID until it is returned

• Please make sure the device is returned as soon as possible to prevent it from disappearing



again L

BVM PEEP Valve

- The BVMs stocked in the department have PEEP valves on them
- This is a fun fact the ED Leadership Team learned last week and we are sharing with all of you



Date: 7/28/2023

Clinical Care

MSH ED Clinical Guide: NEW comprehensive guide to working in our department

- Resource for new and long-time faculty to familiarize or re-familiarize yourself with some of the nuances of working in our department
- Can be found on *Epic Documents > Basics > Clinical Guide*
- If you notice something incorrect or missing, please send our way! We will be updating frequently.

Management of IEC/CAR-T Patients - important!

- New **BPA alert** for specific subset of cancer patients receiving CAR-T immunotherapy as they are high risk for decompensation and MUST be monitored in RESUS
- Please familiarize yourself with the attached and if you see the BPA, please act accordingly

Operations

Radiology Expeditor – Michael Collazo

- New pilot role to improve patient readiness for imaging services, coordinate required paperwork and preparation and escalate issues
 - *E.g.*, helping get patients in gown, filling out contrast or MRI questionnaires, assuring pregnancy tests are back for patients below 50 years old
- Staffed Monday Friday 2pm-10pm through 8/18 and hopefully longer
- Please introduce yourself to Michael when he rounds in the department and feel free to escalate any radiology throughput issues to him directly

Construction: *next phase opening end of August*

- Please be sure to attend assigned **Fire Safety trainings** required by the Department of Health for opening our next phase
- Next phase:
 - \circ $\,$ Opening of new Acute Zones ("D" and "E") and closure of current Acute 2 $\,$
 - Reopening of ambulance bay

• More details on operational changes to patient flow and provider staffing in coming weeks Vital signs parameters: ERTs should be escalating following VS abnormalities to RNs in real time - if you believe something was not escalated appropriately, please inform leadership so we can follow up:

- T >38 or <36C
- HR >120 or <60
- SBP >180 or <90, MAP <65
- RR >22
- O2 sat <90%

Date: 7/6/2023

Important Announcement

Lactation Rooms:

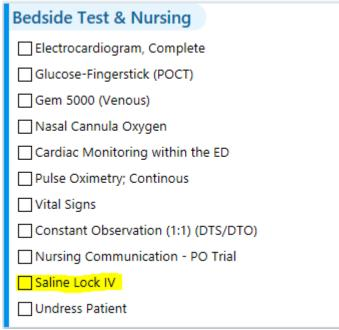
- The lactation room in the ED by EMS Triage and in the ED staff lounge will have their locks updated to switch from a universal code to your Life Number.
- For access, please reach out to leadership to have your life number programmed for the lock.

Operations Unified Communications: • Please provide feedback on Zoom calling using this survey!

Clinical Care

Peripheral IVs:

- All patients requiring an IV will need an order for IV placement per MSH/MSQ policy on IV therapy that was developed to meet current New York State nursing regulations.
- The "Saline Lock IV" Order is available on the Quick List as well as most of the commonly used Order Sets.



Penicillin shortage:

- There is a critical nationwide shortage at this time of IM Penicillin G (Bicillin L-A), which is used for the treatment of primary, secondary, and early latent syphilis. In this setting, the <u>CDC</u> and <u>NYSDOH</u> are recommending reserving remaining stock for settings in which alternatives cannot be used, particularly the treatment of syphilis in pregnant persons and babies with congenital syphilis. In the inpatient/ED setting, Bicillin L-A will require Infectious Diseases approval at all times.
- Given current limited supply, our recommendations are to:
 - Immediately stop usage of IM Penicillin G (Bicillin L-A) for the treatment of Group A streptococcal pharyngitis. Oral alternatives include: amoxicillin 500 mg PO BID or amoxicillin 1g PO daily for 10 days.
 - Preferentially use oral doxycycline for the treatment of syphilis in non-pregnant persons.
 Oral dosing: doxycycline 100 mg PO BID, for 14 days in early syphilis and 28 days in late latent syphilis or syphilis of unknown duration. Patients treated with oral doxycycline should be seen for follow up titers to assess response.
- Treatment with IM Penicillin G (Bicillin L-A) should be reserved for the following patients: pregnant persons, infants with concern for congenital syphilis, and treatment of syphilis in those patients with advanced HIV/AIDS in whom there is concern for treatment failure.

PIT workflow:

- The <u>PIT Provider Workflow</u> on Epic Documents has been updated. Please feel free to review and provide feedback.
- If there is a disagreement regarding the PIT provider triage decision, the resolution should be between the attendings in the zones.

Hallway Criteria:

• When placing admission orders, please review the hallway criteria to ensure a patient is appropriate for a hallway bed prior to selecting it in the order. The criteria are available on Epic Docs under Disposition>Admissions>Admission Hallway Criteria.

Epic Disposition Note Change:

- Effective Wednesday, June 28, the old Disposition Decision note will be retired and instead be built into the existing admission handoff workflow (see screenshots below).
- The new process focuses on six admitting diagnoses where, if we document appropriately, we can help prevent an admission denial. If none apply, simple check off "N/A".
- Once you've completed the documentation, the red icon will change to green

ss Notes U Hand Off Documenta	tion						
mission Handoff Docum	entation						
Inpatient Criteria for	Common Diagnoses						
Heart Failure	Myocardial Infarction	Unstable Angina	Cellulitis	Pneumonia	Renal Failure	N/A	
Ves No	it to be admitted for at leas	it two midnights?					
		it two midnights?					
Ves No	ut	t two midnights?	. (bast StatSus	图合分码的			
Yes No	ut		bart Startfact	酒からな見			
Yes No	ut		• weet SnatTac	商业业收益	>		
Yes No	ut		. wart Snathad	商のの名見	>		

Admission Handoff Documentation

Inpatient Criteria for	Common Diagnoses					
Heart Failure	Myocardial Infarction	Unstable Angina	Cellulitis	Pneumonia	Renal Failure	N/A
Myocardial Infarction	n					
The patient has myoc	ardial injury due to acute isc	hemia, as indicated b	y:			
í.	Symptoms consistent	with myocardial ische	mia (e.g., chest pair	n, dyspnea)		
	New or presumed new	w ECG changes consis	tent with ischemia (e.g., ST-segment change,	left bundle branch block	3
	ECG with new or press	umed new pathologic	Q waves			
	Cardiac imaging with	new or presumed new	v regional wall moti	on abnormality or loss of	viable myocardium cons	istent with ischemia

Not	Oxygen	Comments	New	Dispo	IP
	98% RA				
	97% RA			ÆDisc	
ø	98% RA			Admit	H
ø	98%	ct			

Oncology Care Unit:

- Please consider placing a referral to the Oncology Care Unit for patients with cancer who require an observation stay and who meet certain criteria outlined on Epic Documents under Disposition>Admissions><u>Oncology Care Unit</u>.
- The new Referral Order "MSH AMB REF TO Oncology Care Unit (OCU)" can be placed in the Disposition section of the patient's chart in the same Orders/Prescriptions section where referrals to clinics are placed in the Prescriptions/Referrals search bar.

Date: 6/20/2023

Clinical Care

Patients with Accessed Ports

- Patients with ports that are accessed during their ED visit for medication administration or blood draws should have their ports de-accessed prior to discharge.
- The nursing team is aware and will ensure this happens prior to discharge but cannot perform this task if the patient is discharged by the provider. Patients in Acute and Resus should only be discharged by the RN as this will ensure proper pre-discharge care is delivered.

Pre-Exposure Prophylaxis (PrEP)

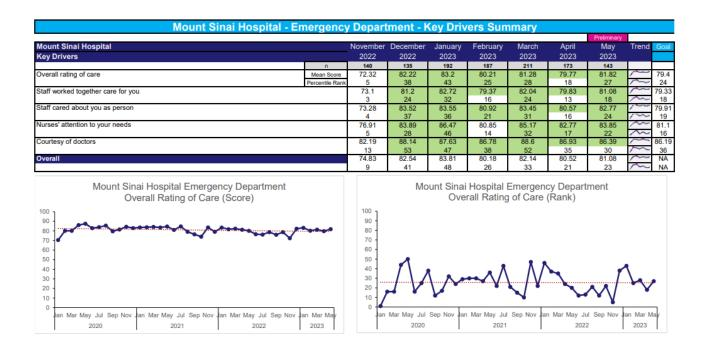
- The Health Educators are available to discussed PrEP with patients who are interested and navigate them to follow up care.
- Please message the "MSH ED Health Educators" Epic Chat Group if you have a patient who is interested in or would benefit from PrEP.

Naloxone Kits

- <u>Please Order Naloxone Kits Liberally</u>: They are now stored in the Pyxis. You will need to place an order in Epic for the RN to give to the patient.
- <u>To-Go kits for Buprenorphine</u>: These kits are available for patients who may not have insurance and are interested in medication for opioid use disorder (MOUD). Contact social work to help obtain these kits for patients. There are resources available on Epic Documents including a COWS based algorithm for initiation. The Health Educators can help counsel patients on Buprenorphine initiation and arrange follow up. There is also a list of substance use programs on Epic Documents.

Press Ganey Scores

• Our ED team has consistently been above our target scores for the last 6 months. This is a reflection of the great care provided by all of you. Thank you for all that you do for our patients.



MDM Documentation and Billing

- Check out <u>this article</u> that breaks down some of the new documentation changes with some great examples.
- MDM Hint: What triggered the "Consider billing for Critical Care" Banner?
 - o ESI of 1
 - Admission order to ICU or Stepdown
 - Patient on Sepsis Pathway
 - Patient roomed in a critical care room
 - BIPAP or CPAP ordered
 - Patient expired
 - Vital signs significantly abnormal: Blood pressure < 90/60, Heart rate > 120, SpO2 < 90%, RR >= 22
 - o Use of Stroke, Trauma, STEMI, or Intubation order sets
- What is the definition of Critical Care: CPT currently defines a critical illness or injury as an illness or injury that acutely impairs one or more vital organ systems such that there is a high probability of imminent or life-threatening deterioration in the patient's condition.
- Examples of vital organ system failure include but are not limited to: central nervous system failure, circulatory failure, shock, renal, hepatic, metabolic, respiratory failure.

Operations

Down Time Preparation

• Please look out for an email regarding multiple upcoming Epic Downtimes including this weekend 6/24 and 6/25. Those working will receive a pre-downtime preparation email.

Zoom Calling Feedback: Please scan QR code to provide feedback for experience with zoom phones



Migration from Symantec VIP to Azure MFA

- All Staff currently using Symantec VIP need to register and verify Azure MFA (multi- factor Authentication). Click on <u>this link</u> and login using your email/password and two-factor authentication. If you have registered successfully, you would see an entry including 'Phone' and/or 'Microsoft Authenticator' in the 'Security Info' tab.
- If you need to update or register a device for Azure MFA, please use the step-by-step registration guide linked <u>here</u>. (Option 3: Registration for users that use Azure MFA currently) Please make sure to have a backup device registered.
- Starting Thursday, June 8, 2023, your account will be migrated to Azure MFA for all Azure-based applications. Once your account is migrated, Azure applications will prompt the Azure MFA instead of Symantec VIP. DTP is targeting the end of July 2023 to cut over all remaining applications to use Azure MFA, including Mount Sinai VPN

MSH AMB REF TO	ONCOLOGY CARE UNIT (OCU)	✓ <u>A</u> ccept	× <u>C</u> ancel	Remove
Status:	Normal Standing Future			
Priority:	Routine 🔎			
Class:	Normal 🔎			
Modifiers:				
Comments:	(P) ^(*) (P)			
Sched Inst.:	D 🕸 5 C 2 2 2 4 Insert SmartText 🔁 ← → 🖇 🛼			
BReferring Team:				
Patient location:				
Preferred time of visit				
Reason for referral:				
Show Additional Order I	Details ≫			
		√ <u>A</u> ccept	X Cancel	Remove

Date: 6/1/2023

Clinical Care

Zone C Staffing: effective Monday 1/3/2023

- Second Zone C attending (9a-6p, 5p-2a) will see primary patients
 - To assign yourself as primary, go to Team > "Add Team Member" > Type "attending" and select "Primary, Attending Case"
- Depending on midlevel staffing, this attending will likely also take presentations from residents and PAs

End of routine COVID testing

- Effective 5/22/2023, the hospital no longer requires mandatory routine preadmission or preprocedural testing
- ONLY patients who are symptomatic or who have a high risk exposure in the past 10 days should be tested
- If you are asked to test a patient going for a procedure, please politely decline and reference the broadcast notification

Stroke Workflow

- There are Stroke Order Sets for Undifferentiated, Ischemic, Hemorrhagic, and TIA
- All initial stroke codes should use the Undifferentiated Stroke Order Set
- Patients transferred in or found to have a *Hemorrhagic Stroke* or *Ischemic Stroke* should have those order sets used
- Patients being evaluated for TIA should have orders placed using the TIA Order Set
- Also, please note that tPA can and should be given in the CT scanner as was previously agreed upon between ED and Neurology leadership

STROKE				
🗄 Order Sets & Panels 🛸				
		Name		
E	þ	ED HEMORRHAGIC STROKE		
E	Q	ED Ischemic Stroke		
E	Q	ED Undifferentiated Stroke		
E	Q	TIA Order Set		

Patients with HIV requiring primary care follow up

- All patients with HIV who require primary care follow up after an ED visit should be referred to Jack Martin (via "Amb Ref to Infectious Disease") not Internal Medicine Associates (IMA)
- Jack Martin follows all patients with HIV for primary care and a referral to IMA results in an unnecessary clinic visit for the patient as they are then just referred to Jack Martin

Radiology Workflows

• Patients who need G-Tube placement evaluated should be ordered for a "Gastrostomy Catheter Check". After placing the order, please call the radiology resident to coordinate the study. Patients should not be ordered for KUBs.

MDM Documentation and Billing

- Please remember to reference the <u>MDM Grid</u> and <u>MDM FAQs</u> which can be found in Epic Documents > Basics > Documentation when you are charting
- MDM Hint #2: Do you know the types of problems addressed that qualify for a level 4 (moderate complexity) chart? Evaluating a patient for a chronic illness with exacerbation, chronic illness with progression, chronic illness with side effects of treatment, 2 or more stable chronic illnesses, 1 undiagnosed new problem with uncertain prognosis, 1 acute illness with systemic symptoms, or 1 acute complicated injury all qualify for moderate complexity of problems addressed (COPA). You can review the criteria for each of these problem types on the MDM FAQ website linked above under Question 8 and 9. Make sure to document these when describing the problems you are addressing in your MDM.

Operations

RESUS Supply Reorganization and Sustainability

- ED provider, nursing and administrative leadership have just completed a reorganization of the RESUS supplies that hopefully you will find more intuitive. Please familiarize yourself with the critical equipment locations and supplies:
 - Airway related supplies can be found in the **Airway cabinet** near Zone A 112/113
 - Procedural kits and access supplies can be found in the Procedure/Access cabinet near 113 and the alcove
- The Operations team has a restocking process in place, but any real time issues (e.g., missing items, insufficient par) should be escalated to the #MSHEDOps email or you can let the ECA in the area know
- In order to ensure sustainability, please do not move items. If you feel something is in an inappropriate or inaccessible location, please escalate to Kristen or Guru.
- If you believe we are missing a critical supply, please email #MSHEDOps or let Kristen or Guru know. We are meeting on a regular basis to assess the need for new supplies.

Mass Casualty Preparedness

- In the event of an MCI, you can find the MCI Checklist with actions to take under Epic Docs > Triage > ED Mass Casualty Checklist
- Reminder: PIC attending becomes the Unit Leader until relieved by ED leadership
- Mass Hemorrhage Kits (including tourniquets, Halo seals, Quickclot) can be found in Resus in the small cabinet to the right of the Access cart

Construction: *next phase opening Summer/Fall 2023*

- Opening of new Acute Zones and closure of current Acute 2
- Reopening of ambulance bay
- Opening of new RETU space